QUALITY FEATURES

For over 60 years, Gerkin has been building storm doors that are superior in style, durability and efficiency. Here are the features you can expect from every Gerkin storm door we produce:



Lifetime Hinges

Our self-lubricating hinges are made from extruded aluminum and have an exclusive lock-in feature.



Foam Insulated Frame

Heavy duty, smooth aluminum with baked on enamel finish is foam insulated for better energy efficiency.



Concealed Installation Screws

All Gerkin doors come with z-bar screw covers. This ensures a clean and finished appearance from the outside.




Aluminum Clad, Polyethylene Core Kick Panels

Our kick panels are built "kid tough" to withstand years of daily use.



Adjustable Sill Expander

Two flexible sweeps and our sloped design expander provide a tight seal at



Deep Wool Pile Weatherstripping

This excellent weatherstripping seals out the elements at the head and jambs.

All models include tempered glass for safety.

CUSTOM AVAILABILITY

Fifteen Models. Hundreds of Options.

Gerkin is proud to offer two exciting lines of beautiful, durable storm doors. With so much selection, we always have the door you're looking for!

CLASSIC SERIES

We took our seven most popular models and created a line of classic doors. These models are based on the door styles our customers most often select.

UNIQUELY YOURS SERIES

If you want a door perfectly designed for

your home, your budget and your lifestyle,

our "Uniquely Yours" series offers you a

huge range of custom combinations. Select

one of fifteen models, and customize it by

choosing one of six colors and nine different

kinds of hardware. Doors can be further

appointed with custom features such

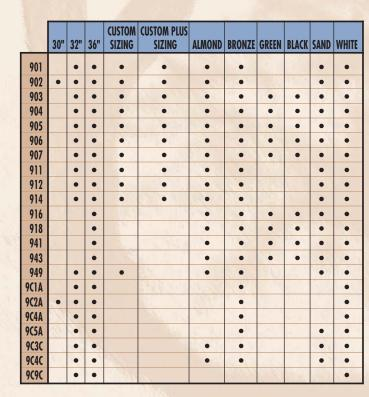
as brass or pewter sill expanders and

head ventilators.



Classic





The Gerkin Warranty.


All Gerkin storm doors have a full repair or replacement warranty for as long as you own your home, covering door main frame, kick panels and hinges. Hardware warranty is one year (latch set, locks, operating and sash panels and closure assembly). For detailed warranty information, visit www.gerkin.com.





Gerkin Windows & Doors

P.O. Box 3203 • Sioux City, IA 51102 ph: 402-494-6000 • 800-475-5061 • fx: 402-494-6765 e-mail: gerkin@gerkin.com • website: www.gerkin.com







Nothing says "Welcome Home" quite like a beautiful entry.

At Gerkin, we believe the perfect front door can take any home from special to spectacular. That's why we offer a wonderful selection of doors that can be customized for every home style, or you can choose from our seven classic designs. When it comes to creating the right finishing touch, our doors are always open!

Introducing The Classic Series.

The Gerkin Classic line features our best selling doors, using the most popular combinations of models, colors and hardware. The Gerkin Classic program gives you everything you would expect from a premium storm door, no matter what your price range or home style might be.

* Classic Series doors are available in universal hinge only.



MODEL 8C9A

Full-view

- Retractable screen
- Built in balances offers an easy to operate sash
- Large full view glass
- Heavy duty 1-3/4" extruded mainframe
- Heavy overlapping weather-strip for a tight seal
- Stylish ergonomically friendly handle looks and feels great
- Available in White 36" x 81"



MODEL 9C4A

Full-view

• Classic full-view design

Stylish ergonomically friendly

handle looks and feels great

enhances entry

a lifetime

32" and 36"

color-matched

to the door.



MODEL 9C1A

Self-Storing Highview with Aluminum Clad, Polyethylene Core Kick Panel

- Convenient self-storing ventilation; No glass to store
- Sturdy high kick design takes abuse from pets and children
- Stylish ergonomically friendly handle looks and feels great
- Heavy-duty extruded mainframe for long trouble-free life
- Available in White or Bronze, 32" and 36"

All hardware is color-matched

MODEL 9C2A Self-Storing Midview with Aluminum Clad, Polyethylene Core Kick Panel

- Convenient self-storing ventilation; No glass to store.
- Large glass area provides light and ventilation
- Stylish ergonomically friendly handle looks and feels great
- Heavy-duty extruded mainframe for long trouble-free life
- Available in White or Bronze, 30", 32"

All hardware is color-matched



COMPLEMENTARY PRODUCTS

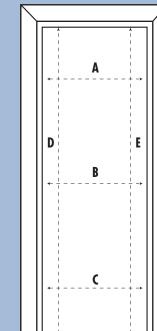
Complete your storm door project with a sidelight storm panel from Gerkin:



Sidelights

Complete your entryway with maintenance free Gerkin sidelights. These fixed glass panels will increase insulating efficiency and reduce deterioration of your sidelights.

MEASURING YOUR DOOR



Height

Width

1 1 1		I I I
+ + 1 1	Α	+ → + →
D		E
	B	$\frac{1}{1} \rightarrow$
		1 1 1 1
	C	
1		

Smallest Measurement of A, B, C Smallest Measurement of D. E

Write Measurements Below

MODEL 9C5A

Vented Full-view

- Full-view design enhances entry, vent reduces heat build-up
- Stylish ergonomically friendly handle looks and feels great
- Heavy-duty extruded frame will last a lifetime
- Available in White, Bronze and Sandstone, 32" and 36"





Comes with heavy-duty screen • Heavy extruded frame will last Available in White or Bronze,

THE MODELS



- Self-storing with a durable high kick panel
- Perfect for homes with pets and/or children
- Heavy-duty aluminum frame with corner gussets
- Tempered glass for safety



- Self-Storina
- Durable low kick panel
- Perfect for back or side door location
- Large glass area provides ample ventilation • Heavy-duty aluminum frame with
- corner gussets Tempered glass for safety



- Full-view design
- Brightens and beautifies any entry
- Bottom vent reduces heat build up
- Heavy-duty interchangeable screen Heavy-duty aluminum frame with
- corner gussets
- Tempered glass for safety



- Full-view design
- Heavy-duty interchangeable screen Heavy-duty aluminum frame with
- corner gussets
- Enhances any doorway with a classic design
- Tempered glass for safety



- Full-view design
- Brightens and beautifies any entry
- Bottom vent reduces heat build up Heavy-duty aluminum frame with
- corner gussets Tempered glass for safety



- Insulated glass unit for energy efficiency
- Brightens and beautifies any entry Bottom vent reduces heat build-up
- Heavy-duty aluminum frame with corner gussets
- Tempered glass for safety

Full-view design



Heavy-duty screen door

0 0 1

0 D E L

- Heavy-duty aluminum frame with corner gussets
- Full screen with mullion allows maximum ventilation



- Durable aluminum clad, polyethylene core high kick panel
- Interchangeable glass window and screen
- Perfect for homes with pets
- Tempered glass for safety



- Self-storing with high kick plate and decorative grill
- Decorative plant on kick panel for traditional look
- Heavy-duty grills won't bend or break
- Heavy-duty aluminum frame with corner gussets
- Perfect for homes with pets and/or children Tempered glass for safety



- Self-storing mid-view with decorative grill • Decorative plant on kick panel for
- provincial ľook Heavy-duty grills won't bend or break
- Heavy-duty aluminum frame with corner gussets
- Perfect match to complement windows with grills
- Tempered glass for safety



- Full-view design
- Heavy-duty interchangeable screen
- V-groove bevel for beautiful finishing
- Brightens and beautifies any entry Bottom vent reduces heat build up
- Heavy-duty aluminum frame with corner gussets
- Tempered glass for safety



- Full-view design
- Heavy-duty interchangeable screen
- Serpentine bevel allows light to reflect in unique angles
- Brightens and beautifies any entry
- Tempered glass for safety Heavy-duty aluminum frame with corner gussets




- Full-view design
- Heavy-duty interchangeable screen
- Double V-groove bevel for beautiful finishing touch
- Enhances any doorway with a classic design
- Tempered glass for safety
- Heavy-duty aluminum frame with corner gussets



- Self-storing full-view
- Maximum ventilation with classic full view look
- Enhances entry with traditional design
- Tempered glass for safety
- Heavy-duty aluminum frame with corner gussets





Make Your Door "Uniquely Yours"

Gerkin is proud to offer a customized door program that allows you to create one-of-a-kind doors without paying one-of-a-kind prices.

Designing a door is easy. Just follow these four simple steps:

1. CHOOSE THE MODEL

We offer 15 models, ranging from a basic self-storing model to an extravagant full-view with beveled glass and brass caming.

2. CHOOSE THE COLOR

There are six popular colors to choose from, with one that's right for nearly every exterior.

3. CHOOSE THE HARDWARE

We've got everything from a simple yet stately pull handle to a beautifully curved brass lever or a new high fashion pewter and Oil Rubbed Bronze finish. All closers are color matched to the door. All Seville and Alpine hardware sets come standard with two closers.

4. CHOOSE YOUR OPTIONS

You can also customize your Gerkin Storm door with a variety of added options, such as decorative moldings, brass or pewter sill expanders or head ventilators, to name a few.

THE COLORS Bronze Green Black White Almond Sandstone

THE HARDWARE



Seville*

Curved Lever, Keyed Deadbolt Pewter, Brass and Oil Rubbed Finish

*Hardware includes two color-matched door closers.



Alpine*

Mortised Lever, Keyed Deadbolt Brass, Satin Nickel and Oil Rubbed Finish



Dakota

Pull Handle, Keyed Deadbolt, Decorative Back Plate, Pewter, Brass and Oil Rubbed Finish



Normandy

Color-Matched Painted Lever, Keyed Deadbolt




Dakota Painted

nted Lever, Painted Pull Handle, Decorative Back Plate

THE ACCESSORIES

*Colors shown are printed representations and

may vary slightly on actual door models.



Anodized Brass or Pewter
Sill Expander
available on all models
(Brass shown above)



Head Ventilator
(available on all models)
Reduces heat build up between
storm door and entry door.



Traditional Design Molding (available on models 901 & 911)



Provincial Design Molding (available on model 902)

Double Door Kit

(not pictured)
All Gerkin Storm doors can be used as french double doors when applied with the Gerkin double door kit. This kit includes a full-length drip cap, astragal, and all mounting hardware.

Standard Stock Sizes

32 x 80 Fits: 31-3/4" to 32-1/4" Fits: 80" to 81"

36 x 80 Fits: 35-3/4" to 36-1/4" Fits: 80" to 81"